



# **Supercardioid Tabletop and Ceiling Microphone Solutions**

# Key features

- Outstanding audio quality
- Slim, elegant Scandinavian design
- Highly directional very isolated
- High rejection of radio frequency interference
- Meets the needs of architects, AV consultants, system integrators and installing electricians





### **Specifications**

#### **Directional pattern**

Supercardioid

#### Principle of operation

Pressure gradient

#### Cartridge type

Pre-polarized condenser

#### Frequency range

20 Hz - 20 kHz

#### Frequency range, ±2 dB, 20 cm (7.9 in)

80~Hz - 15~kHz with 3~dB soft boost at 8-15~kHz

## Sensitivity, nominal, ±3 dB at I kHz

16 mV/Pa; -36 dB re. 1 V/Pa

## Equivalent noise level, A-weighted

Typ. 23 dB(A) re. 20 µPa (max. 26 dB(A))

## Equivalent noise level, ITU-R BS.468-4

Typ. 35 dB (max. 38 dB)

## S/N ratio (A-weighted), re. I kHz at I Pa (94 dB SPL)

Typ. 71 dB(A)

## Total harmonic distortion (THD)

< 1% up to 125 dB SPL peak

#### Dynamic range

Typ. 102 dB

## Max. SPL, peak before clipping

135 dB

#### **Output impedance**

From MicroDot: 30 - 40  $\Omega$ 

From DAD6001 XLR Adapter: 100  $\Omega$ 

From XLR connector or Unterminated leads: 100  $\Omega$ 

#### Minimum load impedance

 $2 \, k\Omega$ 

#### Cable drive capability

Up to 300 m (984 ft) with XLR / Unterminated leads or DAD6001 XLR Adapter

#### Output balance principle

Signal balanced with XLR / Unterminated leads or DAD6001 XLR Adapter

## Common mode rejection ratio (CMRR)

> 60 dB from 50 Hz to 15 kHz on XLR / Unterminated leads or DAD6001 XLR Adapter

## Power supply (for full performance)

From MicroDot: 5 V

From DAD6001 XLR Adapter: 48 V ±4 V (will work from 12 V)

From XLR connector or Unterminated leads: 48 V ±4 V (will work from 12 V)

#### **Current consumption**

Typ. 3.5 mA on XLR / Unterminated leads or DAD6001 XLR Adapter

#### Connector

MicroDot, Unterminated leads or XLR-3M

## Cable length

1.8 m (71 in)

#### Color

Black or white

## Weight (incl. Base)

16 cm (6 in): 355 g (12.5 oz)

28 cm (11 in): 360 g (12.7 oz)

43 cm (17 in): 368 g (13.0 oz)

## **Base diameter**

110 mm (4.3 in)

#### Microphone diameter

10 mm (0.4 in)

## Capsule diameter

5.4 mm (0.21 in)

#### Microphone length

16 cm (6 in), 28 cm (11 in), 43 cm (17 in)

## Polarity for positive sound pressure

+V at MicroDot pin

Pin 2 on XLR connector

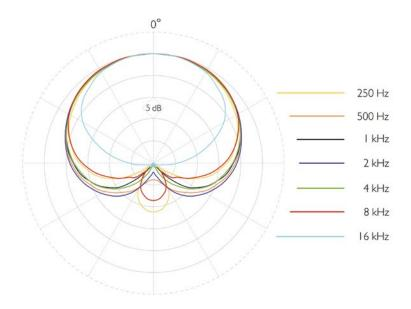
Red lead on Unterminated versions

#### Temperature range

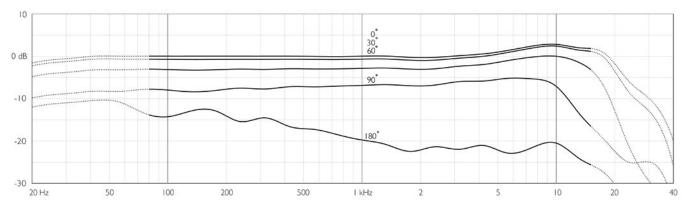
-40°C to 45°C (-40°F to 113°F)

## Relative humidity (RH)

Up to 90%

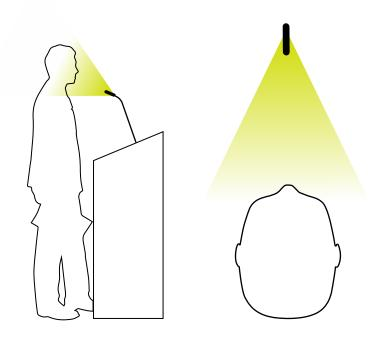


Typical directional characteristics of a d:screet™ SC4098 Supercardioid Podium Microphone



Typical on- and off-axis response of a d:screet™ SC4098 Supercardioid Podium Microphone measured at 20 cm (8 in)

## Coverage area



A d:screet<sup>TM</sup> SC4098 Supercardioid Podium Microphone mounted in a DM6000 Microphone Base fits equally well on a table, lectern or hung from the ceiling. This microphone solution delivers clean intelligible pick-up of speech / vocals and rejects background noise with its supercardioid directionality. Low noise and a design with internal shockmount that highly dampens unwanted sounds from tables and lecterns, secure a trouble-free installation. The cable can be looped to either the side or rear of the Microphone Base unit.

The solution consists of a d:screet™ SC4098 Supercardioid Podium Microphone with a MicroDot male connector at the end of the gooseneck and a DM6000 Microphone Base unit with a MicroDot female connector as its input.

The solution is available in three different cable versions for easy integration.

#### **MicroDot**

This unbalanced version allows the use of an external adapter to XLR (DAD6001) or a wireless transmitter via the wide range of DPA adapters.

#### **Unterminated**

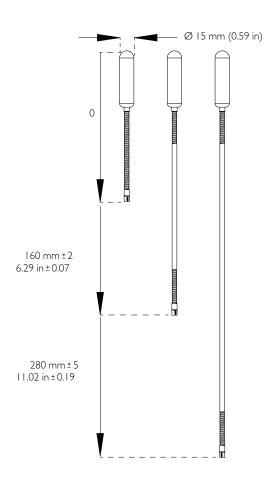
Balanced output with free leads for easy adaption to Phoenix connectors widely used in the installation processors or input nodes.

#### **XLR**

Balanced output directly to industry standard connector XLR-3M.

Available in black and white with gooseneck lengths of 16 cm (6 in), 28 cm (11 in), 43 cm (17 in); it is possible to accommodate any need for sleek Scandinavian design and superior audio quality.

A locking ring secures the gooseneck to the base mount for protection and hidden mounting holes in the base make it possible to attach the microphone to either a table, lectern or ceiling. It will cover most electrical backboxes as well.



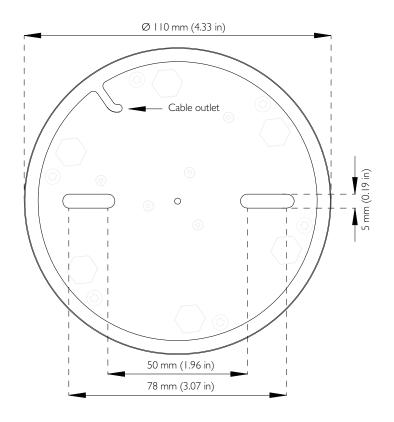
430 mm ± 5 16.92 in ± 0.19

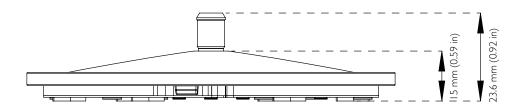
d:screet™ SC4098 Supercardioid Podium Microphones

## **Microphone Base**



When the aesthetics of the meeting space are as important as the audio quality, the d:screet™ SC4098 Supercardioid Podium Microphone, together with the stylish, new Microphone Base, is the right solution. Unobtrusively mounted on the ceiling or elegantly embellishing the meeting table, the d:screet™ ensures that every participant is heard and understood.

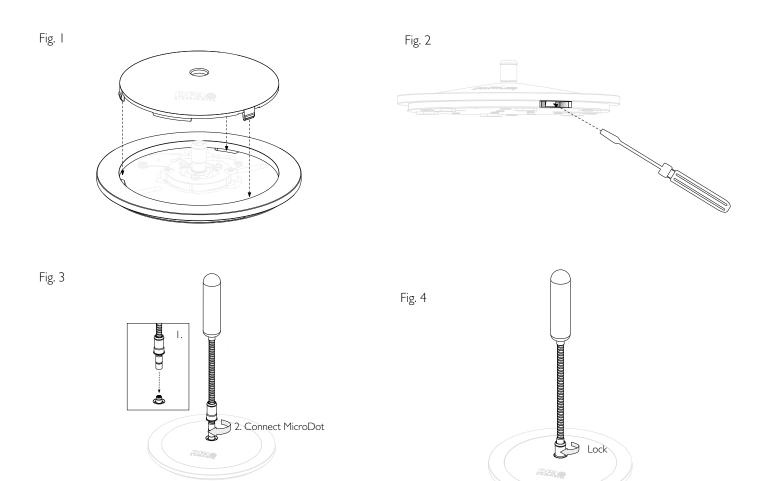




## Installation

The Microphone Base is unpacked and the cover released (Fig. 1) to adjust it to the desired position (three possible) and for access to the mounting holes for permanently affixing to either a table, lectern or ceiling. The cover is released by gently inserting a flathead screwdriver or similar tool into one of the three access points on the side of the unit (Fig. 2).

Remount the cover, attach the gooseneck microphone and screw it onto the Microphone Base (Fig. 3). Then slide down the locking ring and screw it on. (Fig. 4).



## **Optional accessories**







Adapters for wireless applications **dpa**microphones.com/adapters

